



Darrell W. Reeves Juvenile Court Director

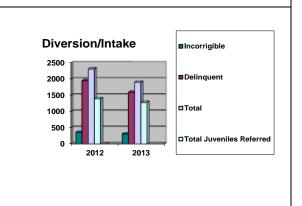
ELAINE GRISSOM
Assistant Juvenile Chief Probation Officer

MOHAVE COUNTY JUVENILE COURT

2013 STATISTICAL SUMMARY

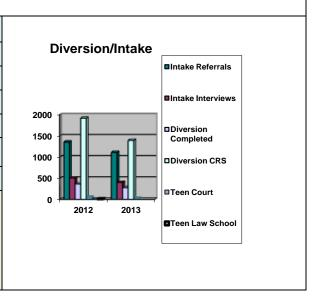
REFERRALS

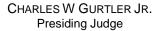
DIVERSION/INTAKE			
	2012	2013	% Change
Incorrigible	356	305	-14%
Delinquency	1952	1594	-18%
Total	2308	1899	-18%
Total Juveniles Referred	1393	1278	-8%



DIVERSION/INTAKE

DIVERSION/INTAKE							
	2012	2013	% Change				
Intake Referrals	1354	1111	-18%				
Intake Interviews	500	401	-20%				
Diversions Completed	365	278	-24%				
Diversions CRS	1918	1393	-27%				
Teen Court	62	32	-48%				
Teen Law School	212	200	-6%				







Darrell W. Reeves
Juvenile Court Director

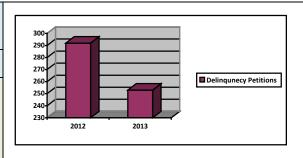
ELAINE GRISSOM
Assistant Juvenile Chief Probation Officer

MOHAVE COUNTY JUVENILE COURT

2013 STATISTICAL SUMMARY

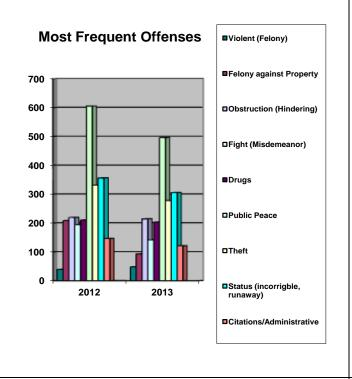
DELINQUENCY PETITIONS


DELINQUNECY PETITIONS	2012	2013	% Change
Total Petitions	292	253	-13%



MOST FREQUENTLY COMMITTED OFFENSES

	Type of Offense	2012	2013	% Change
1.	Violent (Felony)	39	48	19%
2.	Felony against Property	208	93	-55%
3.	Obstruction (Hindering)	219	214	-2%
4.	Fight (misdemeanor)	194	141	-27%
5.	Drugs	210	203	-3%
6.	Public Peace	605	496	-18%
7.	Theft	331	278	-16%
8.	Status (incorrigible runaway)	356	305	-14%
9.	Citations/Administrative	146	121	-17%







Darrell W. Reeves
Juvenile Court Director

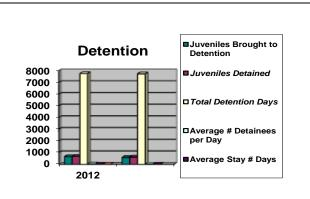
ELAINE GRISSOM
Assistant Juvenile Chief Probation Officer

MOHAVE COUNTY JUVENILE COURT

2013 STATISTICAL SUMMARY

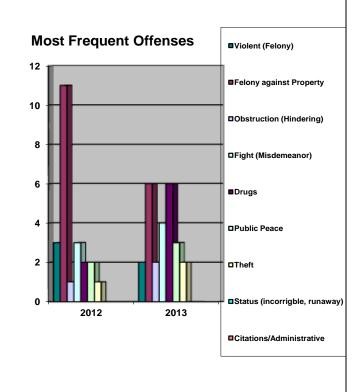
DETENTION

DETENTION	2012	2013	% Change
Juveniles Brought to Detention	663	599	-10%
Juveniles Detained	678	617	-9%
Total Detention Days	7762	7742	-2%
Average # Detainees per Day	21	20	-5%
Average Stay - # Days	11	12	8%



MOST FREQUENTLY COMMITTED OFFENSE WITH A DISPISTION TO ADJC

	Type of Offense	2012	2013	% Change
1.	Violent (Felony)	3	2	-33%
2.	Felony against Property	11	6	-46%
3.	Obstruction (Hindering)	1	2	50%
4.	Fight (misdemeanor)	3	4	25%
5.	Drugs	2	6	67%
6.	Public Peace	2	3	33%
7.	Theft	1	2	50%
8.	Status (incorrigible runaway)	0	0	0%
9.	Citations/Administrative	0	0	0%



CHARLES W GURTLER JR.
Presiding Judge

RICHARD WEISS Presiding Juvenile Court Judge



MOHAVE COUNTY JUVENILE COURT

Darrell W. Reeves
Juvenile Court Director

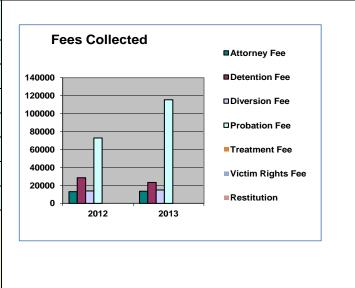
ELAINE GRISSOM
Assistant Juvenile Chief Probation Officer

2013 STATISTICAL SUMMARY

FEES COLLECTED

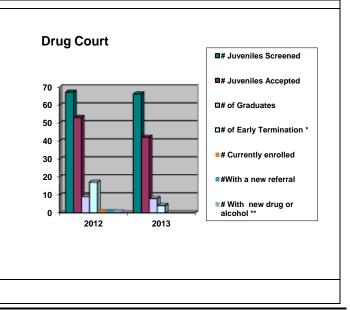
JUVENILE FEES COLLECTED

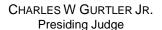
Juvenile Fees	2012	2013	% Change
Attorney Fee	13,058*	13,419*	3%
Detention Fee	28,542	23,293	-18%
Diversion Fee	13,766	14,858	8%
Probation Fee	72,804	115,355	59%
Restitution	43,680*	58,567*	34%
Treatment Fee	13,515	12,833	-5%
Victim Rights Fee	7,837	7,734	-1%
* Includes Juv/Adult amounts due to Clerk's Office system change			



DRUG COURT

Drug Court	2012	2013	% Change
# Juveniles Screened	67	66	-15%
# Juveniles Accepted	53	42	-21%
# of Graduates	9	8	-11%
# of Early Termination *	17	4	-76%
# Currently enrolled	21	25	19%
# With a new referral	2	5	60%
# With new drug or alcohol	4	1	-75%
*Early termination due to termination of probation, ADJC, moved to different Jurisdiction **Not to include probation violations			







MOHAVE COUNTY JUVENILE COURT

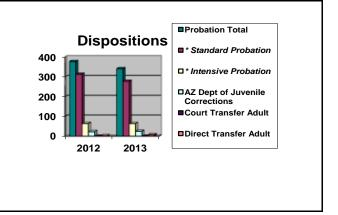
Darrell W. Reeves Juvenile Court Director

ELAINE GRISSOM
Assistant Juvenile Chief Probation Officer

2013 STATISTICAL SUMMARY

DISPOSITIONS

377 313	341 277	-10% -12%
313	277	120/
		-1270
64	64	0%
23	25	9%
0	0	0%
2	7	71%
	23	23 25

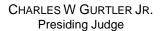


COMMUNITY RESTITUTION

COMMUNITY RESTITUTION SERVICE (CRS) HOURS COMPLETED						
	2012	2013	% Change			
Hours Completed*	4868	4032.5	17%	CRS Hours Completed		
* Includes both Diversion and Supervised CRS hours				2013 Hours Completed 0 10.000		

GED GRADUATES

GED GRADUATES				
	2012	2013	% Change	CED Craduates
Number Graduated	28	48	41%	GED Graduates
				50 0 2012 2013





Darrell W. Reeves Juvenile Court Director

ELAINE GRISSOM
Assistant Juvenile Chief Probation Officer

2013 STATISTICAL SUMMARY

MOHAVE COUNTY JUVENILE COURT

TREATMENT PROGRAMS

	Treatment Programs	2012	2013	% Change
1.	ACCI	107	100	-7%
2.	IOP	65	62	-5%
3.	Marijuana 101	6	1	-97%
4.	MRT	26	30	13%
5.	Psych Evals	85	55	-55%
6.	SASSI	30	30	0%
7.	Stoplifting	17	2	-94%

