LEE JANTZEN
Presiding Juvenile Court Judge



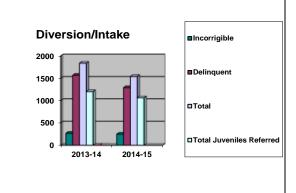
Darrell W. Reeves Juvenile Court Director

ELAINE GRISSOM
Assistant Juvenile Chief Probation Officer

2014-2015 FY STATISTICAL SUMMARY

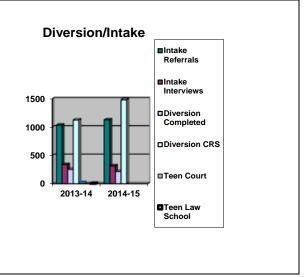
REFERRALS

DIVERSION/INTAKE						
	2013-14	2014-15	% Change			
Incorrigible	268	248	-7%			
Delinquency	1566	1290	-17%			
Total	1834	1538	-16%			
Total Juveniles Referred	1200	1061	-11%			



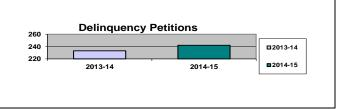
DIVERSION/INTAKE

DIVERSION/INTAKE						
	2013-14	2014-15	% Change			
Intake Referrals	1035	1128	9%			
Intake Interviews	339	316	7%			
Diversions Completed	255	218	-14%			
Diversions CRS	1125	1481	32%			
Teen Court	33	43	30%			
Teen Law School	180	130	-27%			



DELINQUENCY PETITIONS

DELINQUNECY PETITIONS	2013-14	2014-15	% Change
Total Petitions	233	242	4%



LEE JANTZEN
Presiding Juvenile Court Judge

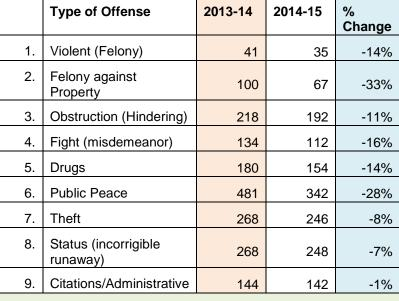


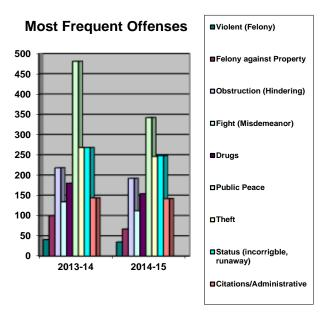
Darrell W. Reeves
Juvenile Court Director

ELAINE GRISSOM
Assistant Juvenile Chief Probation Officer

2014-2015 FY STATISTICAL SUMMARY

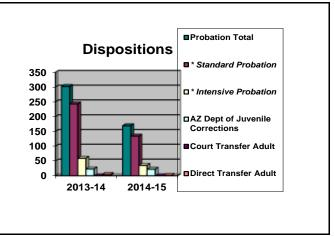
MOST FREQUENTLY COMMITTED OFFENSES 2013-14 2014-15 %





DISPOSITIONS

DISPOSITIONS	2013-14	2014-15	% Change
Probation Total	302	169	-44%
Standard Probation	243	134	-45%
Intensive Probation	59	35	-40%
AZ Dept of Juvenile Corrections	23	22	-4%
Court Transfer to Adult	0	0	0%
Direct Transfer to Adult	4	1	-75%



LEE JANTZEN
Presiding Juvenile Court Judge



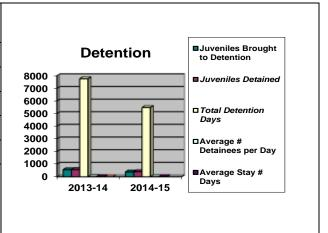
Darrell W. Reeves Juvenile Court Director

ELAINE GRISSOM
Assistant Juvenile Chief Probation Officer

2014-2015 FY STATISTICAL SUMMARY

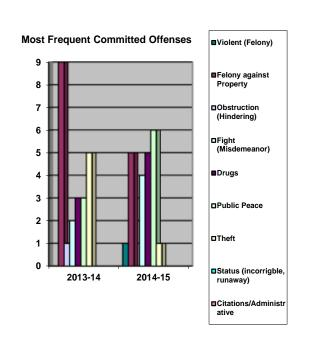
DETENTION

DETENTION	2013-14	2014-15	% Change
Juveniles Brought to Detention	562	381	-32%
Juveniles Detained	576	407	-29%
Total Detention Days	7558	5480	-27%
Average # Detainees per Day	19.7	15	-23%
Average Stay - # Days	12.9	14.4	12%



MOST FREQUENTLY COMMITED OFFENSES WITH A DISPOSITION TO ADJC

	Type of Offense	2013-14	2014-15	% Change
1.	Violent (Felony)	0	1	100%
2.	Felony against Property	9	5	-44%
3.	Obstruction (Hindering)	1	0	-100%
4.	Fight (misdemeanor)	2	4	100%
5.	Drugs	3	5	67%
6.	Public Peace	3	6	100%
7.	Theft	5	1	-80%
8.	Status (incorrigible runaway)	0	0	0%
9.	Citations/Administrative	0	0	0%



LEE JANTZEN
Presiding Juvenile Court Judge



Darrell W. Reeves Juvenile Court Director

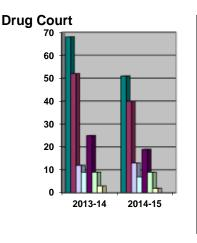
ELAINE GRISSOM
Assistant Juvenile Chief Probation Officer

2014-2015 FY STATISTICAL SUMMARY

FEES COLLECTED JUVENILE FEES COLLECTED 2013-14 2014-15 **Juvenile Fees** % Change JuvenileFee Collected ■Attorney Fee 120,000 Attorney Fee * 105,680 8% 97,614 ■Detention Fee 100,000 **Detention Fee** 28,625 37,428 30% Diversion Fee 16,450 22,955 40% 80,000 □Diversion Fee Probation Fee 80,581 90,280 12% 60,000 □Probation Fee Juvenile Treatment Fee 11,508 10,897 -5% 40,000 8,916 Victim Rights Fee 10,313 15% ■#REF! 20,000 *Includes Juv/Adult amounts due to Clerk's □Juvenile Treatment Office system change 0 2013-14 2014-15 □Victim Rights Fee

DRUG COURT

Drug Court	2013-14	2014-15	% Change
# Juveniles Screened	68	51	-25%
# Juveniles Accepted	52	40	-23%
# of Graduates	12	13	8%
# of Early Termination *	9	7	-22%
# Currently enrolled	25	19	-24%
# With a new referral more than one referral	9	9	0%
# With new drug or alcohol more than one referral	3	2	-33%
*Early termination due to termination of probation, ADJC, moved to different Jurisdiction **Not to include probation violations			





LEE JANTZEN
Presiding Juvenile Court Judge



Darrell W. Reeves Juvenile Court Director

ELAINE GRISSOM
Assistant Juvenile Chief Probation Officer


COMMUNITY RESTITUTION

COMMUNITY RESTITUTION SERVICE (CRS) HOURS COMPLETED 2013-14 2014-15 % Change **CRS Hours Completed** Hours Completed* 7786 5369.50 -31% 2014-15 * Includes both Diversion Hours and Supervised CRS hours Completed 2013-14 5,000 10,000

GFD GRADUATES

	CED CHADOATEC					
GED GRADUATES						
	2013-14	2014-15	% Change	CED Caredynates		
Number Graduated	29	4	-86%	GED Graduates		
				20 GED 2013-142014-15		

LEE JANTZEN
Presiding Juvenile Court Judge



Darrell W. Reeves Juvenile Court Director

ELAINE GRISSOM Assistant Juvenile Chief Probation Officer

2014-2015 FY STATISTICAL SUMMARY

	TREATMENT/PROGRAMS					
	Treatment Programs	2013-14	2014-15	% Change		
1.	ACCI	126	134	36%	Treatment Programs	
2.	IOP	65	59	-11%	120	
3.	Marijuana 101	3	2	100%	100	
4.	Psych Evals	61	60	-3%	80	
5.	SASSI	32	18	-5%	60	
6.	Stoplifting	11	30	131%	40	
					20 2013-14 2014-	

